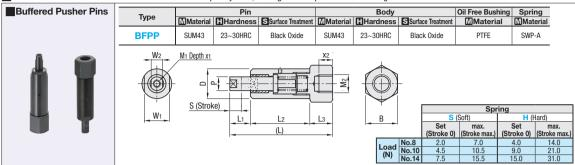
Note that, for some of the types shown here, order might be unable to be received by the MISUMI Indonesia offices.

Buffered Pusher Pins / Slide Pushers





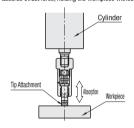
Values of applicable cylinder tube L.D. are for reference. Check for specifications of the cylinder in use.

Part Number		D	В	s	(L)	La	1.0	Lз	14/4	Ma	M ₁	V.4	V 0	В	M ₂	Applicable	Unit Price	
Type	Spring	No.	J D		3	(L)	Li	L2	L3	VV 1	VV 2	(Coarse)	X1	X2	В	IVIZ	Cylinder Tube I.D.	Offit Frice
BFPP	(Light Load)	8	13	6	5	45	9	26	10	11	5	М3	5	6	14	M8xP1.25	Ø20	
		10	16	8	6	53.5	10	31	12.5	14	7	M4	6	7.5	17	M10xP1.25	Ø25	
	(Heavy Load)	14	22	12	8	78	15	45.5	17.5	21	10	M6	8	10	22	M14xP1.50	Ø40	

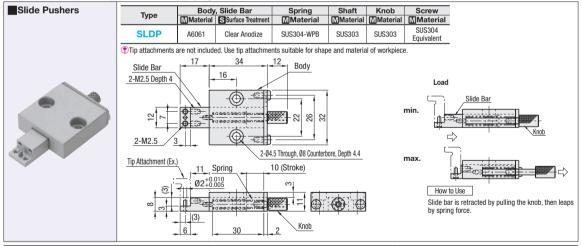




Use tip attachments suitable for shape and material of workpiece. Inner screw absorbs thrust force, holding the workpiece without damages.



Features: Clamps a workpiece from the side by spring force.



Part Nu	mber	Load	d (N)	Unit Price	Volume Discount Rate
Туре	Spring	min.	max.	1 ~ 9 pc(s).	10 ~ 20 pcs.
SLDP	S (Light Load)	1.5	6.4		
	H (Heavy Load)	4.9	14.7		





Example Use tip attachments suitable for shape and material of workpiece. Clamps a workpiece from the side by spring force.

