MC Series Illuminated Pushbuttons / Pilot Lights

MC2D-**0 (Square / Flange)







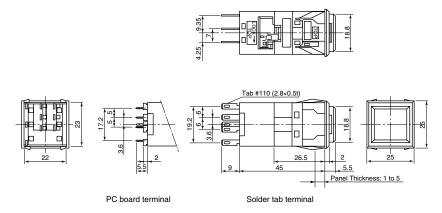
2-way Split

Package Quantity: 1

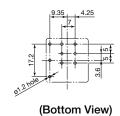
	Contact		Part No.						
Operation			Solder/Tab Terminal		PC Board Terminal		Marking	Color Screen	Light Source
Operation			Housing Color:	Housing Color:	Housing Color:	Housing Color:	Plate	Color Screen	Light Source
			Black	Gray	Black	Gray			
Momentary (Snap Action)	Silver	SPDT	MC2D-M10B	MC2D-M10N	_	-	Clear Size: Green		Applicable LED Lamp
		DPDT	MC2D-M20B	MC2D-M20N					
	Gold	SPDT	MC2D-M50B	MC2D-M50N	MC2D-M50VB	MC2D-M50VN		24V AC/DC: LFTD-2* 12V AC/DC: LFTD-1*	
		DPDT	MC2D-M60B	MC2D-M60N	MC2D-M60VB	MC2D-M60VN			
Momentary (Slow Action)	Silver	SPDT	MC2D-S10B	MC2D-S10N	MC2D-S50VB	_			6V AC/DC: LFTD-6*
		DPDT	MC2D-S20B	MC2D-S20N					5V DC: LFTD-5*
	Gold	SPDT	MC2D-S50B	MC2D-S50N		MC2D-S50VN		T EllOW	
		DPDT	MC2D-S60B	MC2D-S60N	MC2D-S60VB	MC2D-S60VN		Material:	
Maintained	Silver	SPDT	MC2D-A10B	MC2D-A10N	_	_			
		DPDT	MC2D-A20B	MC2D-A20N					
	Gold	SPDT	MC2D-A50B	MC2D-A50N	MC2D-A50VB MC2D-A60VB	MC2D-A50VN	Supplied	Order	Order
		DPDT	MC2D-A60B	MC2D-A60N		MC2D-A60VN		Separately	Separately
Pilot Light	-	_	MC2D-P00B	MC2D-P00N	MC2D-P00VB	MC2D-P00VN			

Note 1: Specify a color code in place of * in the LED lamp Part No.: A (amber), G (green), PW (pure white), R (red), S (blue), Y (yellow) Note 2: For pure white illumination, use a clear (C) color screen.

Dimensions



PC Board Drilling Layout (PC Board Terminal)



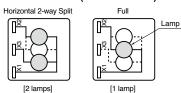
•

 See Single Board Mounting on page 37 for details about PC boards.

All dimensions in mm.

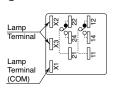
• For panel cut-out, see page 33.

Internal Connection (Bottom View)



• LED lamps are not supplied and must be ordered separately.

Terminal Arrangement (Bottom View)



When using LFTD-5 X1 (COM): Negative X2 to X5: Positive

- SPDT contact has lamp terminals and contact terminals on the right only.
- Pilot light has lamp terminals only.

Note 2: For pure white illumination, use a clear (C) color screen.

• 2-way split unit can be mounted vertically. Replace the leaf springs with optional vertical mounting leaf springs (MC9Z-T3).